Solutions for Your TOUGHEST MIXING Applications in

COSMETICS & TOILETRIES





Manufacture of Suntan Creams and Lotions

The formulation of suntan creams is a complex science. Due to increased demand for higher sun protection factors (SPF), and restrictions on the use of some UV filters in cosmetics, manufacturing technique plays an important part in maximising the performance of permitted substances.

The Process

Sun protection products can be either an oil-in-water or water-in-oil emulsion. These consist of emollients and lubricants, emulsifying and thickening agents, perfume, colour, preservatives and UV filters and absorbers such as titanium dioxide or zinc oxide. Effective UV protection is dependant on completeness of dispersion and on particle size of the UV filters and absorbers.

A typical manufacturing process would be as follows:

- Flake/powder ingredients, such as cetyl alcohol and stearic acid, sometimes dry blended in advance, are dispersed into the oil phase.
- The water phase is prepared separately, containing emulsifiers and stabilisers such as Veegum[®] or Carbopol[®].
- The two phases are then mixed to form an emulsion. This is aided by heating to between 45 and 85°C (110 185°F) depending on ingredients.
- UV filters and absorbers are supplied as dry powder or predispersed in either oil or aqueous bases. Depending on raw material type and formulation requirements these "micronised oxides" are dispersed into the appropriate phase or added to the product once the emulsion has been formed.
- Mixing is continued until the end product is homogeneous.

The Problem

A number of problems can be encountered when mixing sun protection products using conventional agitators:

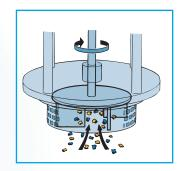
- Hydration of thickening and suspending agents is one of the most difficult of all mixing operations. In this application, incomplete hydration or formation of agglomerates can have a detrimental effect on SPF.
- When adding powdered ingredients, partially hydrated material can build up on the vessel wall.
- The emulsion has to be totally stable with the minimum addition of emulsifiers and stabilisers as certain additives can reduce SPF. Conventional mixing equipment cannot easily achieve this even when the oil and water phases have been heated.
- UV absorbers are supplied in micronised form or predispersed in oil or water bases. Conventional mixers and agitators are not capable of breaking these down to their smallest constituent parts.
- Long process times and additional equipment may be required to achieve a homogeneous product.

The Solution

Intermediate stages of production can be eliminated, product quality improved and processing times dramatically reduced by using a Silverson High Shear Mixer:

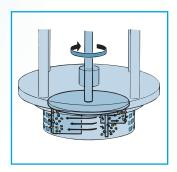
Stage 1

The vessel is charged with the "continuous" phase. The Silverson mixer is started, and the solid/powdered ingredients are then added. The powerful suction created by the high speed rotation of the rotor blades draws both liquid and solid ingredients into the workhead where they are rapidly mixed.



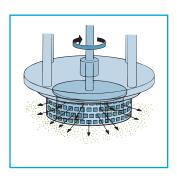
Stage 2

The solids are broken down in the precision machined clearance between the rotor and the stator wall. The ingredients are fully dispersed into the liquid before being forced out through the stator and circulated into the body of the mix. At the same time fresh material is drawn into the workhead.



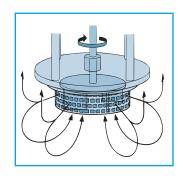
Stage 3

The intake and expulsion of materials sets up a circulatory pattern of mixing in the process vessel. As the "dispersed" phase is added, the high shear mixing action of the rotor/stator workhead dramatically reduces globule size to ensure a uniform and stable emulsion is rapidly formed.



Stage 4

Micronised oxides can be added at this stage. The high shear action of the Silverson workhead rapidly breaks down agglomerates and reduces the material to its smallest constituent parts. The micronised oxides are rapidly dispersed throughout the emulsion in a matter of minutes.



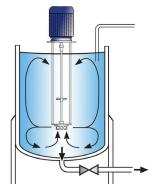
The Advantages

- · Improved dispersion of micronised oxides obtained using a Silverson high shear mixer results in better SPF.
- Consistent product quality and repeatability.
- Rapid mixing time.
- Maximised yield of other raw materials. Thickening agents are fully hydrated and other ingredients are fully dispersed.
- Agglomerate-free mix.
- Stable emulsion.

The batch size, formulation, type of ingredients and the viscosity of the end product dictate which Silverson machine is best suited to individual processing requirements:

High Shear Batch Mixers

- Suitable for batch sizes up to 1000 litres
- Can be used on mobile floor stands
- Sealed units available for pressure/vacuum operation
- Small units available for R&D and pilot production



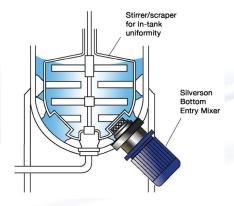
High Shear In-Line Mixers

- Ideal for larger batches
- Aeration free
- · Easily retrofitted to existing process
- Self-pumping
- Can be used to discharge vessel
- Multistage units available
- Ultra Hygienic units available
- High viscosity models available

Pipeline return below fluid level to prevent aeration Agitator for in-tank uniformity In-Line

High Shear Bottom Entry Mixers

- Generally used in conjunction with an anchor stirrer/scraper
- Suitable for use on high viscosity products gels, deodorant sticks or those that increase in viscosity or solidify on cooling





For more information click here to go www.silverson.co.uk

Silverson Machines Ltd. Waterside, Chesham, Buckinghamshire England HP5 1PQ Tel: +44 (0) 1494 786331 Email: sales@silverson.co.uk